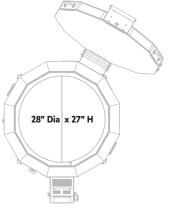
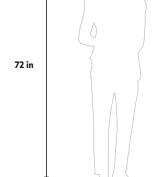
eQuad-Pro Kilns


eQ2827-3

Temperature Rating: Cone 10

Volume: 10.2 Cubic Feet Brick Thickness: 3" Brick Inside: 28" Diam x 27" High









Extra power and Quad element system make eQuad-Pro kilns ideal for Production Potters.

GENERAL DIMENSIONS





- Genesis Touch Screen Control with Kiln Aid app
- Dynamic Zone Control for even firing
- Hard Ceramic Element Channels protect your elements and kiln
- Cone 10 (2350°F 1290°C) with extra power
- Type K Thermocouples (3) with protection tubes
- 3" K23 Brick
- Top Loading spring assisted lid
- Solid, Straight View Peephole Plugs
- Full-Support Stand rolling option available
- Easy-Access Control Panel branch fusing included
 - Three-Year Limited Warranty
- c-ETL-us listed to UL499 Standards
- Quad Element System Comes Standard
- See hotkilns.com/eQ2827-3 for all features and options

800-750-8350 • sales@hotkilns.com



Electrical Specifications

Model Numbers	Part	Volt/	Watts	Amps	Wire	Fuse
	Number	Phase			Size	Size
eQ2827-3-240	K-Q-2827/31	240/1P	14,950	62.3	4 ga	80 Amp
eQ2827-3-240-3P	K-Q-2827/32	240/3P	14,950	36.0	8 ga	50 Amp
eQ2827-3-208	K-Q-2827/21	208/1P	14,950	71.9	3 ga	90 Amp
eQ2827-3-208-3P	K-Q-2827/22	208/3P	14,950	41.5	6 ga	60 Amp
eQ2827-3-220	K-Q-2827/41	220/1P	14,950	68.0	4 ga	90 Amp
eQ2827-3-380-3PY	K-Q-2827/52	380/3PY	14,950	22.7	10 ga	30 Amp



Control: Full digital touchscreen Genesis control with easy-to-use interface, WiFi enabled app, and simple programs for firing ceramics.

UL Listing: All models are c-ETL-us listed to UL499 standard.

Cone Rating: All models are rated to Cone 10 and, with the extra power, can easily achieve Cone 10.

Wiring Diagrams: See **the Electrical Tab** for each kiln model to get the wiring diagram for each voltage.

Power connection: All kilns are direct wired.

Elements: All six elements are of equal resistance value. All elements are the Quad design with thick wire and four rows per 9" high section.

Other voltages for any country in the world are available. Examples are 200V/3 Phase Delta, 415V/3 Phase Wye and 400V/3 Phase Wye. CE Listing available in some countries. See 380 Volt diagrams for electrical specifications for 400V/3 Phase Wye and 415V/3 Phase Wye.

Moving and installation: The kiln comes assembled but can be quickly disassembled and reassembled to move through any door or up stairs. It comes packed in a skidded carton with secure foam-in-place packaging.



FURNITURE KIT FOR EQ2827-3

Part Number: H-J-K292/00

Includes: Eight 25.5" (64.8 cm) half shelves, One post kit with 6 each 1/2", 1", 2", 4", 6", and 8" square posts, and one pair heat resistant gloves.



